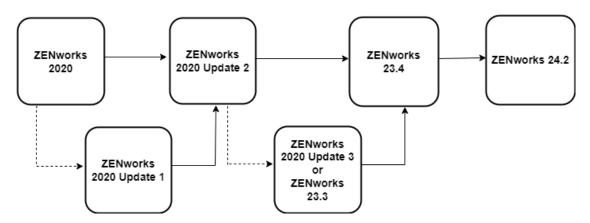
Upgrading ZENworks 2020.x or ZENworks 24.x

- "Upgrade Path Chart" on page 1
- "Software and Licenses Download (SLD)" on page 2
- "System Requirements Considerations" on page 5
- "Upgrade from ZENworks 2020 to ZENworks 2020 Update 2" on page 15
- "Upgrade from ZENworks 2020 Update 1 to ZENworks 2020 Update 2" on page 15
- "Upgrade from ZENworks 2020 Update 2 | Update 3 | 23.3 to ZENworks 23.4" on page 16
- "Upgrade from ZENworks 23.4 to ZENworks 24.2" on page 16
- "Additional Information" on page 16

Upgrade Path Chart

The following chart represents the upgrade path from ZENworks 2020.x or ZENworks 23.x to the current ZENworks 24.2 release.



The process requires three separate upgrades:

ZENworks 2020 | 2020.1 to 2020.2: If you are on ZENworks 2020 or ZENworks 2020 Update 1, the first upgrade is to ZENworks 2020 Update 2. Both versions (2020 and 2020.1) can upgrade directly to ZENworks 2020 Update 2. This upgrade includes your Primary Servers, database, and Satellites. You can also upgrade your managed devices at this point or wait until you have upgraded to ZENworks 24.2.

ZENworks 2020.2 | 2020.3 | 23.3 to 23.4: The second upgrade is from ZENworks 2020 Update 2 or ZENworks 2020 Update 3 or ZENworks 23.3 to ZENworks 23.4. This upgrade includes your Primary Servers, database, Satellites, and managed devices.

ZENworks 23.4 to ZENworks 24.2: The third upgrade is from ZENworks 23.4 to ZENworks 24.2. This upgrade includes your Primary Servers, database, Satellites, and managed devices.

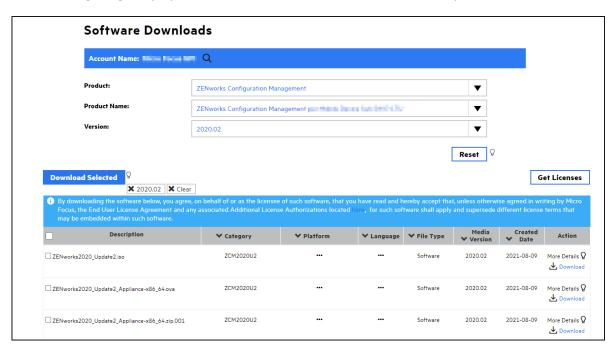
NOTE: ZENworks no longer supports Windows Server as a Primary Server from version 24.2 onwards. For more information, see End of Windows Primary Server Support.

Software and Licenses Download (SLD)

Log in to the Customer Portal or Software Licenses and Downloads portal to download the files for upgrade. From the Downloads screen, select the Product, Product Name (entitlement) and Version to view the files. Click the Media Version column to sort the files.

Downloading ZENworks 2020 Update 2 Files

The following image displays the files that are available for download for Update 2.



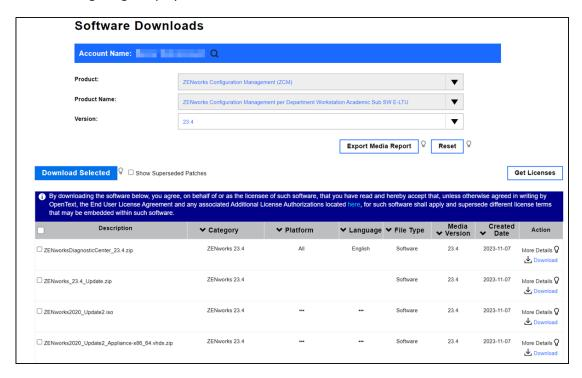
Based on the configuration of ZENworks, select any of the following files and click Download Selected.

The following table lists the files that are available for download for Update 2:

File Type	File Name
ISO file	ZENworks2020_Update2.iso
Appliance files	 VMware ESXi: Download the ZENworks2020_Update2_Appliance- x86_64.ova file
	 Microsoft Hyper-V: Download the ZENworks2020_Update2_Appliance- x86_64.vhd.zip file.
	 Xen Server: Download the ZENworks2020_Update2_Appliancex86_64.x en.tar.gz file.
	 Citrix Hypervisor (formerly XenServer): Download the ZENworks2020_Update2_Appliancex86_64.x va.tar.gz file.
Database migration tool	For ZENworks 2020 and 2020.1: Download the db-migration-tool-20.1.zip file

Downloading ZENworks 23.4 Files

The following image displays the files that are available for download for ZENworks 23.4



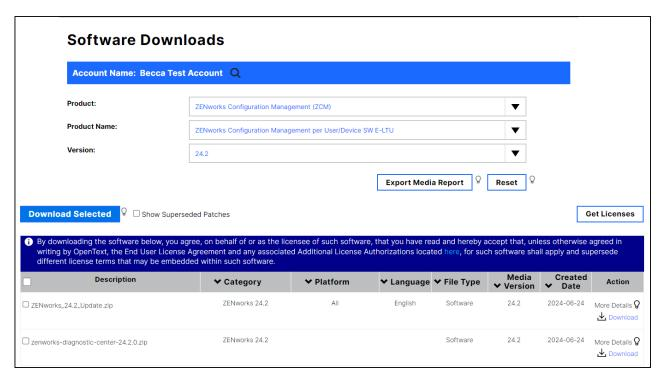
Based on the configuration of ZENworks, select any of the following files and click Download Selected.

The following table lists the files that are available for download for ZENworks 23.4.

File Type	File Name
System update ZIP file	ZENworks_23.4_Update.zip
ZENworks Diagnostic Center for validity	ZENworksDiagnosticCenter23.4.zip

Downloading ZENworks 24.2 Files

The following image displays the files that are available for download for ZENworks 24.2



Based on the configuration of ZENworks, select any of the following files and click Download Selected.

The following table lists the files that are available for download for ZENworks 24.2.

File Type	File Name
System update ZIP file	ZENworks_24.2_Update.zip
ZENworks Diagnostic Center for validity	zenworks-diagnostic-center-24.2.0.zip

ZENworks 2020.x Licensing

Retrieve your ZENworks 2020.x license keys from the Customer portal to activate the environment during the install or upgrade.

During the ZENworks 2020 upgrade, the licensing option allows input of the ZENworks Suite license OR individual component licenses. Refer to documentation about Activating ZENworks Suite or Individual Product License.

NOTE: You can enter the license keys only for ZENworks 2020 version. For ZENworks 2020.x and later versions, you will have to enter the license only through the ZENworks Configuration Center (ZCC). For more information, see Activating ZENworks Suite or Individual Product License.

System Requirements Considerations

One of the primary tasks required to perform a successful ZENworks upgrade is identifying what requirements have changed between your installed ZENworks version and the target current version so that you know what steps you will need to take to account for those changes.

The following sections identify the major ZENworks components whose requirements you need to consider and plan for. Once you know these requirements, the upgrade instructions will help you meet them in the appropriate order.

- "Primary Server Operating System" on page 5
- "ZENworks Virtual Appliance" on page 8
- "Database" on page 10
- "Satellites" on page 11
- "Managed Devices" on page 11
- "User Sources and Certificates" on page 14
- "Reporting Server" on page 15

Primary Server Operating System

The supported operating systems, resources, and hypervisors required to run the ZENworks Primary Server have changed from ZENworks 2020.x versions to the current ZENworks 24.2 release. You need to understand the requirements for both the ZENworks 2020.x version and the ZENworks 24.2 version so that you can correctly determine how to meet them and at which point in the ZENworks upgrade process you will need to implement the required changes.

NOTE: If you are using the ZENworks Virtual Appliance for your Primary Servers, refer to "ZENworks Virtual Appliance" on page 8 for the requirements you need to consider before upgrading.

For a detailed listing of Primary Server requirements for ZENworks 24.2, see Primary Server Requirements.

Operating System

NOTE: ZENworks no longer supports Windows Server as a Primary Server from version 24.2 onwards. For more information, see End of Windows Primary Server Support.

The following table provides the list of supported operating systems for ZENworks versions:

Windows Operating System	ZENworks 2020	ZENworks 2020.1	ZENworks 2020.2	ZENworks 2020.3	ZENworks 23.3	ZENworks 23.4	ZENworks 24.2
Windows Server 2012	Yes	Yes	Yes	Yes	Yes	Yes	No
Windows Server 2012 R2	Yes	Yes	Yes	Yes	Yes	Yes	No
Windows Server 2016	Yes	Yes	Yes	Yes	Yes	Yes	No
Windows Server 2019	Yes	Yes	Yes	Yes	Yes	Yes	No
Windows Server 2022	No	No	Yes	Yes	Yes	Yes	No

SUSE Operating System	ZENworks 2020	ZENworks 2020.1	ZENworks 2020.2	ZENworks 2020.3	ZENworks 23.3	ZENworks 23.4	ZENworks 24.2
SLES 11 SP4	Yes	Yes	No	No	No	No	No
SLES 12 SP3	Yes	Yes	No	No	No	No	No
SLES 12 SP4	Yes	Yes	Yes	No	No	No	No
SLES 12 SP5	Yes	Yes	Yes	Yes	Yes	Yes	Yes
SLES 15	Yes	Yes	Yes	Yes	No	No	No
SLES 15 SP1	Yes	Yes	Yes	No	No	No	No
SLES 15 SP2	No	No	Yes	Yes	No	No	No
SLES 15 SP3	No	No	Yes	Yes	Yes	Yes	Yes
SLES 15 SP4	No	No	No	Yes	Yes	Yes	Yes
SLES 15 SP5	No	No	No	No	Yes	Yes	Yes

If you find that you need to upgrade a Primary Server's operating system, consider the following:

- In-place upgrades between major operating system versions are not supported. For example, you cannot upgrade from Windows Server 2016 to Windows Server 2019 with the Primary Server on the system as it will most likely result in issues with the Primary Server. Likewise, on SLES, you cannot upgrade from SLES 12 SP5 to SLES 15.
- If the Primary Server is on SLES, you can perform in-place upgrades of minor operating system versions. For example, you can upgrade from SLES 15 to SLES 15 SP4.
- If you are interested in moving to the ZENworks Virtual Appliance for your Primary Servers, once you are on ZENworks 23.4, you can move a Linux Primary Server to the Appliance. For information, see Moving from a Windows or Linux Primary to Appliance.

System Resources

RAM	ZENworks 2020	ZENworks 2020.1	ZENworks 2020.2	ZENworks 2020.3	ZENworks 23.3	ZENworks 23.4	ZENworks 24.2
Minimum	16 GB	16 GB	16 GB	16 GB	16 GB	16 GB	16 GB
Recommended	16 GB	16 GB	16 GB	16 GB	16 GB	16 GB	16 GB
Additional per every 3000 devices	1 GB	1 GB	1 GB	1 GB	1 GB	1 GB	1 GB

CPU	ZENworks 2020	ZENworks 2020.1	ZENworks 2020.2	ZENworks 2020.3	ZENworks 23.3	ZENworks 23.4	ZENworks 24.2
Processor	2 GHz +	2 GHz +	2 GHz+	2 GHz+	2 GHz+	2 GHz+	2 GHz+
Cores	2 GHz +	2 GHz +	Quad+	Quad+	Quad+	Quad+	Quad+

Disk Space	ZENworks 2020	ZENworks 2020.1	ZENworks 2020.2	ZENworks 2020.3	ZENworks 23.3	ZENworks 23.4	ZENworks 24.2
Installation	40 GB	40 GB	2 GHz+	2 GHz+	40 GB	40 GB	40 GB
Every 1000 devices	10 GB	10 GB	10 GB	10 GB	10 GB	10 GB	10 GB
Temp directory	500 MB	500 MB	500 MB	500 MB	500 MB	500 MB	500 MB
ZENworks Database per every 1000 devices	10 GB	10 GB	10 GB	10 GB	10 GB	10 GB	10 GB
ZENworks Audit Database per every 5000 devices	10 GB	10 GB	10 GB	10 GB	10 GB	10 GB	10 GB

Virtual Hypervisors

If you are hosting any Primary Servers in a virtual hypervisor, ensure that you meet the supported hypervisor requirements at each stage of the upgrade.

Hypervisor	ZENworks						
	2020	2020.1	2020.2	2020.3	23.3	23.4	24.2
VMware ESXi 6.x	Yes	Yes	Yes	Yes	Yes	No	No

Hypervisor	ZENworks 2020	ZENworks 2020.1	ZENworks 2020.2	ZENworks 2020.3	ZENworks 23.3	ZENworks 23.4	ZENworks 24.2
VMware ESXi 6.5.x	No	No	No	No	No	Yes	Yes
VMware ESXi 6.7.x	No	No	No	No	No	Yes	Yes
VMware ESXi 7.x	No	No	Yes	Yes	Yes	Yes	Yes
VMware ESXi 8.x	No	No	No	No	No	No	Yes
XEN on SLES 11	Yes (SP4)	Yes (SP4)	Yes (SP4)	Yes (SP4)	No	No	No
XEN on SLES 12	Yes (SP3, SP4, SP5)	Yes (SP3, SP4, SP5)	Yes (SP4, SP5)	Yes (SP4, SP5)	Yes (SP4, SP5)	Yes (SP3, SP4, SP5)	Yes (SP3, SP4, SP5)
XEN on SLES 15	Yes (15, SP1)	Yes (15, SP1)	Yes (15, SP1, SP2)	Yes (15, SP1, SP2, SP3, SP4)	Yes (SP3, SP4, SP5)	Yes (15, SP1, SP2, SP3, SP4, SP5)	Yes (15, SP1, SP2, SP3, SP4, SP5)
Microsoft Hyper-V Server	Yes (2012, 2012 R2, 2016, 2019)	Yes (2012, 2012 R2, 2016, 2019)					
Citrix XenServer/ Hypervisor	Yes (7.x, 8.x)	Yes (8.x)					
ProxMox	No	No	No	No	No	No	Yes

ZENworks Virtual Appliance

The following table lists the requirements you need to consider if you are using the ZENworks Virtual Appliance for any Primary Servers. For a detailed listing of ZENworks Virtual Appliance for ZENworks 23.4, see Virtual Appliance Requirements (https://www.novell.com/documentation/zenworks-24.2/zen_system_requirements/data/zen_system_requirements.html#t41sk7nahp87).

Requirement	ZENworks 2020	ZENworks 2020.1	ZENworks 2020.2	ZENworks 2020.3	ZENworks 23.3	ZENworks 23.4	ZENworks 24.2
Virtual Appliance Update Required	Yes	Yes	Yes	Yes	Yes	Yes	Yes
Appliance OS	SLES 12 SP4		SLES 12 SP5	SLES 12 SP5	SLES 12 SP5	SLES 12 SP5	SLES 12 SP5

Requirement	ZENworks 2020	ZENworks 2020.1	ZENworks 2020.2	ZENworks 2020.3	ZENworks 23.3	ZENworks 23.4	ZENworks 24.2
Supported Hypervisors	VMware ESXi 6.x	VMware ESXi 6.x	VMware ESXi 6.x	VMware ESXi 6.x	VMware ESXi 6.x, 7.x	VMware ESXi 7.x, 8.x	VMware ESXi 7.x, 8.x
	Microsoft Hyper-V Server Windows 2012, 2012 R2, 2016 and 2019						
	XEN on SLES 12, SLES 15 and the support packs	XEN on SLES 12 SP3, SP4, SP5, and SLES 15 SP1, SP2, SP3,	XEN on SLES 12 SP3, SP4, SP5, and SLES 15 SP1, SP2, SP3,				
	Citrix XenServer 7.x and Citrix Hypervisor 8.x	SP4, SP5 Citrix XenServer 7.x and Citrix Hypervisor	SP4, SP5 Citrix Hypervisor 8.x				
	U.X	U.X	O.A	o.x	O.A	8.x	Yes (8.x)
							Proxmox
RAM (Minimum)	16 GB						
Additional RAM per every 3000 devices	1 GB						
Processor	2 GHz +	2 GHz+					
Cores	2 GHz +	2 GHz +	Quad+	Quad+	Quad+	Quad+	Quad+
Disk Space per every 1000 devices	10 GB						
Disk Space - Temp directory	500 MB						
Disk Space - ZENworks Database per every 1000 devices	10 GB						
Disk Space - ZENworks Audit Database per every 5000 devices	10 GB						

Database

The following tables list the supported database types and versions. For a detailed listing of the database requirements for ZENworks 24.2, see Database Requirements (https://www.novell.com/documentation/zenworks-24.2/zen_system_requirements/data/zen_system_requirements.html#database_requirements).

Sybase/ PostgreSQL	ZENworks 2020	ZENworks 2020.1	ZENworks 2020.2	ZENworks 2020.3	ZENworks 23.3	ZENworks 23.4	ZENworks 24.2
Embedded PostgreSQL (max 5000 devices)	Yes	Yes	Yes	Yes	Yes	Yes	Yes
External PostgreSQL (max 20000 devices)	Yes (11.x except for 11.2)	Yes (v11.x and 12.x except for v11.2)	Yes 11.x (Except for 11.2), 12.x, 13.x, 14.x	Yes 11.x (Except for 11.2), 12.x, 13.x, 14.x	Yes 11.x (Except for 11.2), 12.x, 13.x, 14.x, 15x	Yes 12.x, 13.x, 14.x, 15x, 16x	Yes 12.x, 13.x, 14.x, 15x, 16x

MSSQL	ZENworks 2020	ZENworks 2020.1	ZENworks 2020.2	ZENworks 2020.3	ZENworks 23.3	ZENworks 23.4	ZENworks 24.2
MSSQL 2012 SP3+ including Cluster	Yes	Yes	Yes	Yes	No	No	No
MSSQL 2014 including Cluster	Yes (SP2 and later)	Yes (SP2 and later)	Yes (SP2 and later)	Yes (SP2 and later)			
MSSQL 2016 including Cluster	Yes (2016, SP0, & SP1)	Yes (2016, 2016 SP1)	Yes (2016, 2016 SP1)	Yes (2016, 2016 SP1)			
MSSQL 2017 including Cluster	Yes	Yes	Yes	Yes	Yes	Yes	Yes
MSSQL 2019	Yes	Yes	Yes	Yes	Yes	Yes	Yes
MSSQL 2022	No	No	No	No	Yes	Yes	Yes

Oracle	ZENworks 2020	ZENworks 2020.1	ZENworks 2020.2	ZENworks 2020.3	ZENworks 23.3	ZENworks 23.4	ZENworks 24.2
Oracle 12c R1 (v12.1.0.2)	Yes	Yes	Yes	Yes	No	No	No
Oracle 12c R2 (v12.2.0.1)	Yes	Yes	Yes	Yes	No	No	No

Oracle	ZENworks 2020	ZENworks 2020.1	ZENworks 2020.2	ZENworks 2020.3	ZENworks 23.3	ZENworks 23.4	ZENworks 24.2
Oracle 18c R1 including Cluster and RAC	Yes	Yes	Yes	Yes	No	No	No
Oracle 19c including Cluster and RAC	Yes	Yes	Yes	Yes	Yes	Yes	Yes
Oracle 20c including Cluster and RAC	No	No	Yes	Yes	No	No	No
Oracle 21c including Cluster and RAC	No	No	No	No	Yes	Yes	Yes

If you are using an external database, you need to upgrade or migrate the external database to the supported latest version before upgrading the Primary Server.

Satellites

A Satellite must meet the minimum requirements for a managed device. Refer to the Managed Devices (https://www.novell.com/documentation/zenworks-24.2/zen_system_requirements/data/zen_system_requirements.html#managed_device_requirements) section for those requirements.

Managed Devices

The following sections show the operating systems supported as Windows, Linux, and Mac managed devices. For a detailed listing of managed device requirements, see Managed Devices (https://www.novell.com/documentation/zenworks-24.2/zen_system_requirements/data/zen_system_requirements.html#managed_device_requirements)section in System Requirements (https://www.novell.com/documentation/zenworks-24.2/zen_system_requirements/data/zen_system_requirements.html).

Windows Managed Devices

Windows Servers	ZENworks 2020	ZENworks 2020.1	ZENworks 2020.2	ZENworks 2020.3	ZENworks 23.3	ZENworks 23.4	ZENworks 24.2
Windows Server 2008 R2 SP1	Yes	Yes	Yes	Yes	Yes	Yes	No
Windows Server 2008 R2	Yes	Yes	Yes	Yes	Yes	Yes	No
Windows Server 2008 SP2	Yes	Yes	Yes	Yes	Yes	Yes	No
Windows Server 2012	Yes	Yes	Yes	Yes	Yes	Yes	Yes

Windows Servers	ZENworks 2020	ZENworks 2020.1	ZENworks 2020.2	ZENworks 2020.3	ZENworks 23.3	ZENworks 23.4	ZENworks 24.2
Windows Server 2012 R2	Yes	Yes	Yes	Yes	Yes	Yes	Yes
Windows Server 2016	Yes	Yes	Yes	Yes	Yes	Yes	Yes
Windows Server 2019	Yes	Yes	Yes	Yes	Yes	Yes	Yes
Windows Server 2022	No	No	No	Yes	Yes	Yes	Yes

Windows Workstations	ZENworks 2020	ZENworks 2020.1	ZENworks 2020.2	ZENworks 2020.3	ZENworks 23.3	ZENworks 23.4	ZENworks 24.2
Windows 7 SP1	Yes	Yes	Yes	Yes	Yes	Yes	No
Windows Embedded 7 SP1	Yes	Yes	Yes	Yes	Yes	Yes	No
Windows 8	Yes	Yes	Yes	No	No	No	No
Windows Embedded 8	Yes	Yes	Yes	No	No	No	No
Windows 8.1 Enterprise and Professional	Yes	Yes	Yes	No	No	No	No
Windows Embedded 8.1	Yes	No	Yes	No	No	No	No
Windows 10	Yes	Yes	Yes	Yes	Yes	Yes	Yes
Windows 10 IoT	No	Yes	Yes	Yes	Yes	Yes	Yes
Windows 10 upto 22 H2	No	No	Yes	Yes	Yes	Yes	Yes
Windows 11 22H2	No	No	No	Yes	Yes	Yes	Yes
Windows 11 23H2	No	No	No	No	No	Yes	Yes
Windows 2019 Server	No	No	No	Yes	Yes	Yes	Yes
Windows Embedded 10	Yes	No	No	No	No	No	No
Windows XP SP3	Yes	Yes	Yes	Yes	Yes	No	No

Linux Managed Devices

SUSE Operating System	ZENworks 2020	ZENworks 2020.1	ZENworks 2020.2	ZENworks 2020.3	ZENworks 23.3	ZENworks 23.4	ZENworks 24.2
SLES 11 SP4	Yes	Yes	No	Yes	No	No	No
SLES 12 SP3	No	Yes	No	No	No	No	No
SLES 12 SP4	Yes	Yes	Yes	Yes	No	No	No
SLES 12 SP5	Yes	Yes	Yes	Yes	Yes	Yes	Yes
SLES 15	Yes	Yes	Yes	Yes	No	No	No
SLES 15 SP1	Yes	Yes	Yes	Yes	No	No	No
SLES 15 SP2	No	No	Yes	Yes	No	No	No
SLES 15 SP3	No	No	Yes	Yes	Yes	Yes	Yes
SLES 15 SP4	No	No	No	Yes	Yes	Yes	Yes
SLES 15 SP5	No	No	No	No	Yes	Yes	Yes

Mac Managed Devices

Macintosh Operating System	ZENworks 2020	ZENworks 2020.1	ZENworks 2020.2	ZENworks 2020.3	ZENworks 23.3	ZENworks 23.4	ZENworks 24.2
Macintosh 10.8.3 (Mountain Lion)	Yes	Yes	Yes	Yes	Yes	No	No
Macintosh 10.9.x (Mavericks)	Yes	Yes	Yes	Yes	Yes	No	No
Macintosh 10.10.x (Yosemite)	Yes	Yes	Yes	Yes	Yes	No	No
Macintosh 10.11.x (EL Capitan)	Yes	Yes	Yes	Yes	Yes	Yes	Yes
Macintosh 10.12.x (Sierra)	Yes	Yes	Yes	Yes	Yes	Yes	Yes
Macintosh 10.13.x (High Sierra)	Yes	Yes	Yes	Yes	Yes	Yes	Yes
Macintosh 10.14.x (Mojave)	No	Yes	Yes	Yes	Yes	Yes	Yes

Macintosh Operating System	ZENworks 2020	ZENworks 2020.1	ZENworks 2020.2	ZENworks 2020.3	ZENworks 23.3	ZENworks 23.4	ZENworks 24.2
Macintosh 10.15.x (Catalina)	No	Yes	Yes	Yes	Yes	Yes	Yes
Macintosh 11.x (Big Sur)	No	No	Yes	Yes	Yes	Yes	Yes
Macintosh 12.x (Monterey)	No	No	Yes	Yes	Yes	Yes	Yes
Macintosh 13.x (Ventura)	No	No	No	No	Yes	Yes	Yes
Macintosh 14.x (Sonoma)	No	No	No	No	No	No	Yes

User Sources and Certificates

In general, you should not encounter any requirements issues related to user sources and certificates as you move through the upgrade. The following table summarizes key requirements. For a detailed listing of user source requirements, see User Source Requirements.

Requirement	ZENworks						
	2020	2020.1	2020.2	2020.3	23.3	23.4	24.2
LDAP Version	LDAP v3						
LDAP Authentication	Simple Bind						
eDirectory User	v8.7.3, 8.8,						
Source	9.0	9.0	9.0	9.0	9.0	9.0	9.0
Microsoft	Shipped with						
ActiveDirectory	Win2000SP4						
User Source	or later						
Domain Services for Windows User Source	Yes						
CA Certificate	SHA1digest						
	1-10 yrs						
Primary Server	SHA1digest						
Certificates	1-10 yrs						
MDM Server Certificates	SHA-2 Signature 1-2 yrs						
Azure Active Directory	No	No	No	No	Yes	Yes	Yes

Reporting Server

The following table shows the Reporting Server versions provided in each release and the ZENworks versions supported by each Reporting Server.

Reporting Server	ZENworks 2020	ZENworks 2020.1	ZENworks 2020.2	ZENworks 2020.3	ZENworks 23.3	ZENworks 23.4	ZENworks 24.2
Version	v7.2	v7.2	v7.8	v7.8	v8.1.1	v8.1.1	v8.1.1
Backward Compatibility	2017.x	2017.x	2020.x, 2017.x	2020.x, 2017.x	2020.x	2020.x	2020.x

Upgrade from ZENworks 2020 to ZENworks 2020 Update 2

To upgrade ZENworks 2020 to ZENworks 2020 Update 2, complete the following tasks:

- ☐ Make sure you have downloaded the ZENworks 2020 software and licenses. For instructions, refer to "Software and Licenses Download (SLD)" on page 2.
- ☐ Perform any hardware, operating system, database, or software upgrades that are required before this step of the ZENworks upgrade. Refer to "System Requirements Considerations" on page 5 to help make this determination and *Understanding the Upgrade Order* for additional instructions.
- □ Upgrade your Primary Servers. For instructions, see *Upgrading the Primary Servers to ZENworks 2020*.
- ☐ If you are using the ZENworks Virtual Appliance, migrate the appliances. For instructions, see *Appliance Migration*.
- ☐ Upgrade your Satellites. For instructions, see Updating Satellites and Managed Devices to ZENworks 2020.

Upgrade from ZENworks 2020 Update 1 to ZENworks 2020 Update 2

To upgrade ZENworks 2020 Update 1 to ZENworks 2020 Update 2, complete the following tasks:

- ☐ Make sure you have downloaded the ZENworks 2020 Update 2 software. For instructions, refer to "Software and Licenses Download (SLD)" on page 2.
- ☐ Perform any hardware, operating system, database, or software upgrades that are required before this step of the ZENworks upgrade. Refer to "System Requirements Considerations" on page 5 to help make this determination and *Understanding the Upgrade Order* for additional instructions.
- □ Upgrade your Primary Servers. For instructions, see *Upgrading or Migrating the Primary Servers* and *Upgrading Linux and Windows Primary Servers to ZENworks 2020 Update 2.*
- ☐ If you are using the ZENworks Virtual Appliance, migrate the appliances. For instructions, see *Appliance Migration*.
- ☐ Upgrade your Satellites. For instructions, see Updating Satellites and Managed Devices to ZENworks 2020 Update 2.

Upgrade from ZENworks 2020 Update 2 | Update 3 | 23.3 to ZENworks 23.4

To upgrade ZENworks 2020 Update 2, Update 3, or 23.3 to ZENworks 23.4, complete the following tasks:

- Make sure you have downloaded the ZENworks 23.4 software. For instructions, refer to "Software and Licenses Download (SLD)" on page 2.
 Perform any hardware, operating system, database, or software upgrades that are required before this step of the ZENworks upgrade. Refer to "System Requirements Considerations" on page 5 to help make this determination.
- ☐ To initiate the upgrade process, import the system update from the .zip file or directory into the Zone using the system update entitlement. For instructions, see From Software and Licenses Download (SLD)
- ☐ Upgrade your Primary Servers. For instructions, see ZENworks System Updates Reference.
- ☐ Upgrade your Satellites. For instructions, see Updating Satellites and Managed Devices to ZENworks 23.4.
- ☐ Upgrade your managed devices. For instructions, see Updating Satellites and Managed Devices to ZENworks 23.4.

Upgrade from ZENworks 23.4 to ZENworks 24.2

To upgrade ZENworks 23.4 to ZENworks 24.2, complete the following tasks:

- ☐ Make sure to migrate all Windows Primary Servers to the ZENworks Appliance before upgrading to ZENworks 24.2. For more information, see End of Windows Primary Server Support.
 - To migrate the Windows Primary server to the ZENworks appliance, use the Windows to Appliance Migration tool.
- ☐ Make sure you have downloaded the ZENworks 24.2 software. For instructions, refer to "Software and Licenses Download (SLD)" on page 2.
- ☐ Perform any hardware, operating system, database, or software upgrades that are required before this step of the ZENworks upgrade. Refer to "System Requirements Considerations" on page 5 to help make this determination.
- ☐ To initiate the upgrade process, import the system update from the .zip file or directory into the Zone using system update entitlement. For instructions, see From Software and Licenses Download (SLD).
- ☐ Upgrade your Primary Servers. For instructions, see ZENworks System Updates Reference.
- ☐ Upgrade your Satellites. For instructions, see Updating Satellites and Managed Devices to ZENworks 24.2.
- ☐ Upgrade your managed devices. For instructions, see Updating Satellites and Managed Devices to ZENworks 24.2.

Additional Information

ZENworks Documentation References

- ZENworks 24.2 Documentation
- ZENworks 23.4 Documentation
- ZENworks 23.3 Documentation
- ZENworks 2020 Update 3 Documentation

- ZENworks 2020 Update 2 Documentation
- ZENworks 2020 Update 1 Documentation
- ZENworks 2020 Documentation
- Micro Focus Knowledge Base

ZENworks Video References

- On-Demand Webinars
- Micro Focus ZENworks Highlights Series
- ZENworks Appliance Administration Console Tour
- ZENworks Database Migration Options Details and Logging
- ZENworks Database Migration Tool Demo Migrating 2017 (or ZENworks 2020) external MSSQL (or Oracle) to internal PostgreSQL using the Database Migration Tool
- More Video References in the ZENworks 2020 Documentation

Legal Notice

For information about legal notices, trademarks, disclaimers, warranties, export and other use restrictions, U.S. Government rights, patent policy, and FIPS compliance, see https://www.microfocus.com/about/legal/.

© Copyright 2008 - 2024 Open Text

The only warranties for products and services of Open Text and its affiliates and licensors ("Open Text") are as may be set forth in the express warranty statements accompanying such products and services. Nothing herein should be construed as constituting an additional warranty. Open Text shall not be liable for technical or editorial errors or omissions contained herein. The information contained herein is subject to change without notice.